2020 Wave Data Collection

HRS AROUND THE WORLD MEETING

2020 NOVEMBER 13 & 20

Participating 18 Study Locations

2020 Wave Fielded

- USA (HRS)
- Brazil
- Continental Europe (SHARE)
- Ireland
- Malaysia
- South Korea

Study Ongoing but 2020 Wave Not Planned or Delayed(*)

- China
- Mexico
- *England
- *Northern Ireland
- *India
- *South Africa
- *Thailand

Study Not Currently Active

- Indonesia
- Japan

HRS Study Has Not Yet Started


- Egypt
- Lebanon
- Scotland
- Uruguay

Study Location	Cases Completed	Cases in progress	% of usual cases at latest released wave
USA (HRS)	10 CAPI 9,400 Telephone 2,000 Internet	4,000 Telephone	90.6%
Brazil	9,177 CAPI (~70% from 1 st wave plus replacement of sample)	rom 1 st wave plus (ongoing)	
Continental Europe (SHARE)	53,000 CAPI	n/a	69.3%
Ireland	100 interviews	4,900 Telephone and Mail-Out	95.7%
Malaysia	338 CAPI 23 Telephone 27 Not Interviewed	53 CAPI 72 Telephone	9.14%
South Korea	4,461 CAPI	2,509 CAPI	77.8%

2020 Wave Fielded

Discussion





What are effective modes?

What new content to be added?

COVID-19 Data Collection

HRS AROUND THE WORLD MEETING

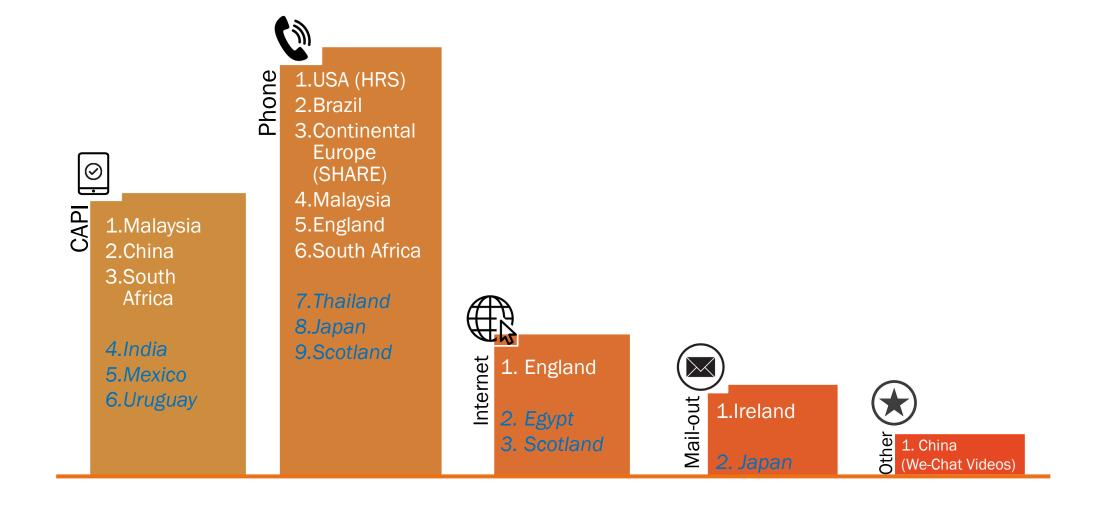
2020 NOVEMBER 13 & 20

COVID-19 Survey: Fielded in 2020

- 1. USA (HRS)
- 2. Brazil
- **3.** Continental Europe (SHARE)
- 4. Ireland
- 5. Malaysia
- 6. China
- 7. England
- 8. South Africa

Study Location	# of waves completed [anticipated]	2020 Collection Period	Est. Sample Size (avg/wave)	Est. Response Rate
USA (HRS)	1 [1] (Total = 2)	now	15,000	TBD
Brazil	3 [0] (Total = 3)	May - Oct	6,000	70%
Continental Europe (SHARE)	1 [1] (Total = 2)	Jun – Aug	60,000	70-88%
Ireland	1 [0] (Total = 1)	Jun – Sep	4,000	80%
Malaysia	1 [0] (Total = 1)	Oct -	5,500	84.1%
China	1 [0] (Total = 1)	Jul - Sep	19,376	84%
England	1 [1] (Total = 2)	Jun – Jul	8,270	75%
South Africa	1 module; 8 [4] subsamples (Total = 12 subsamples)	May – Dec	3,800 (750 for subsamples)	81% (63-87% subsamples)

COVID-19 Survey Modes by Study Location



COVID-19 INDICATORS:

Sample Questions*

- Have you been tested for coronavirus (Covid-19)?
- What was the result of your coronavirus (Covid-19) test?
- Have you had to stay in hospital for treatment due to coronavirus (Covid-19)?
- Has anyone in your household tested positive for coronavirus (Covid-19)?
- Has anyone in your household had to stay in hospital for treatment due to coronavirus (Covid-19)?
- Has anyone close to you outside your household tested positive for coronavirus (Covid-19), for example a relative or a friend?
- Tragically, many people have already lost loved ones due to coronavirus (Covid-19). Has anyone close to you, such as a friend or family member, died with coronavirus?
- Has anyone in your household died with coronavirus (Covid-19)?

COVID-19 Survey Content by Study Location:

Economic Indicators

Other Specified:

* Consumption and savings behavior



Financial circumstances

1.USA (HRS)

2.Continental Europe (SHARE)

3.Ireland

4.Malaysia

5.China

6.England

7. South Africa

8.India

9.Mexico

10.Thailand

11.Scotland*

12.Uruguay



1.USA (HRS)

2.Brazil

3. Continental Europe (SHARE)

4.Ireland

5.Malaysia

6.China

7.England

8. South Africa

9.India

10.Thailand

11.Japan

12.Scotland*

13.Uruguay

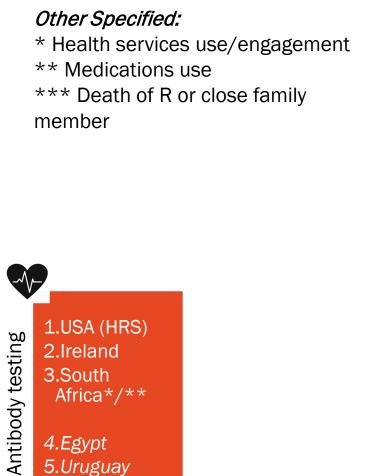
COVID-19 Survey Content by Study Location:

Health Indicators









*Brazil

HEALTH INDICATORS:

Sample Questions*

- Over the last two weeks, how often have you been bothered by any of the following problems?
 - Feeling nervous, anxious or on edge
 - Not being able to stop or control worrying
 - Worrying too much about different things
 - Trouble relaxing
 - Being so restless that it is hard to sit still
 - Becoming easily annoyed or irritable
 - Feeling afraid as if something awful might happen
- Since the coronavirus outbreak, have you had a hospital operation or treatment cancelled?
- Since the coronavirus outbreak, have you wanted to see or talk to a GP?
- Have you been able to see or talk to a GP?
- Since the coronavirus outbreak, have you been able to get access to your regular medications?
- Since the coronavirus outbreak, have you been able to access the community health and social care services and support you need, for instance a dentist, podiatrist, nurse, counselling or personal care?

Areas for Harmonization

TOPIC RANKINGS

	Average	Rank
Pollution	2.7	1
Life histories	2.9	2
Accelerometers	3.3	3
Health care utilization	3.4	4
Smoking around the world	4.1	5
Sexual functioning	4.4	6